


RFX 770 PCle RFSoC Card



RFSoC Amplified Transceiver Card with PCIe Data Plane


Available with optional amplification and filtering on the card

The BittWare RFX 770 card is a digital direct sampling transceiver featuring the third generation AMD Zynq® UltraScale+™ RFSoC. This innovative solution uses the RFSoC for direct sampling between 50 MHz and 6 GHz. The card implementation optionally integrates filters and amplification, displacing external devices. Integrating this on the card results in higher performance and reduced cost. The RFX 770 uses PCle for data movement. Buy it from us in our WaveBox Sigma, a server specifically optimized for the RFX 770. Or install it into your own server.

The AMD Zynq® UltraScale+™ RFSoC integrates RF-class A/D and D/A converters into the Zynq® FPGA fabric and multi-core ARM processor subsystem, creating a multi-channel data conversion and processing solution on a single chip.

The RFX 770 offers PCIe Gen 3 x16 bandwidth, which is 16 GB/sec at the physical level. Sending packets through a host CPU to host DRAM will deliver roughly 10 GB/sec. Get twice that bandwidth by configuring PCIe as dual Gen 4 x8 paths—which is

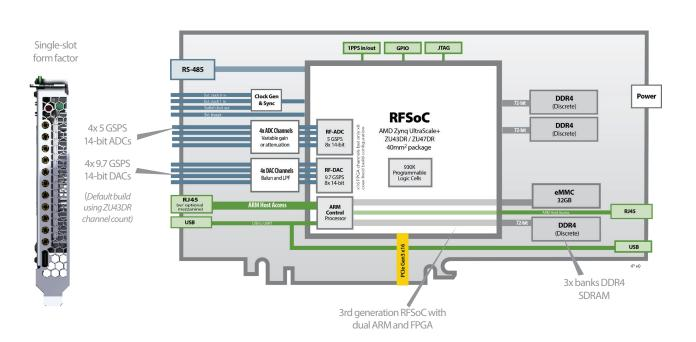
twice the PCIe bandwidth that even the future Versal RF can deliver. However, this option comes with a few restrictions and errata. If you need more than that, talk to us about our RFX 880 product that uses Ethernet instead of PCIe.



key features

Third Generation AMD Zynq® Ultra-Scale+™ RFSoC

Variable gaincontrolled RF inputs Gen3 x16 or dual Gen4 x8 PCle

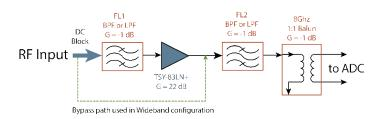


RFX 770

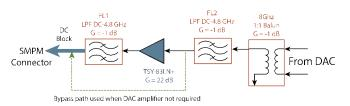
PCIe RFSoC Card

ADC Front End Options

The RFSoC chip at 5 GSPS offers a 2.5 GHz bandwidth at up to 6 GHz. Aliasing challenges require filtering in the path. The RFX 770's "Wideband" configuration targets customers willing to provide most filtering and amplification external to the card. BittWare provides only a DC block and a 6 GHz LPF. The RFX 770 also offers build options for on-card bandpass filtering and amplification with filters available for Nyquist 1, 2 and most of 3. BittWare plans a future build option that provides a mixer for up and down conversion up to 35 GHz. To learn more, ask for our 35 GHz data sheet.



Transmit Side



Included IP

BittWare RFX cards ship with an application that converts between analog data and timestamped, VITA-49.2 packets. It works in both ADC and DAC directions. The application also transfers raw data between the RFSoC and the ARM memory or eMMC. The RFSoC's ARM Processing System runs Linux and acts as a control plane. More specifically, BittWare has integrated card management functions through customized Linux drivers. BittWare has also ported AMD's RF Tool application, a socket library that configures an RFSoC chip. Above both Linux and RF Tool, BittWare provides its own RFUtils commands and examples. RFUtils can generate synthetic waveforms as well as load and stream waveforms from files. All of this is fully supported by BittWare and we provide source code.

BittWare also supplies an unsupported port of AMD's RF Analyzer which we use to help characterize our cards. The RFX 770 version of BittWare's application uses a PCIe "data mover" to transfer the VITA 49 packets into host memory. That data mover might be a third-party offering that customers can also license, if interested.

Customize the ADC and DAC count

The ZU47DR chip has eight ADC channels and eight DAC channels. However, the RFX 770 front panel only has room for eight coax channel connections. BittWare designed an analog signal path that can, as a build option, operate as either an ADC or a DAC. This flexibility allows BittWare to offer RFX 770 variants with any number of ADC or DAC channels, provided the total number does not exceed eight. Our off-the-shelf version of the RFX 770 uses the less-expensive ZU43DR chip and its fixed four ADC and four DAC channel count.

Analog Characterization Data

BittWare fully tests and documents the analog characteristics of each RFX 770 configuration, be it wideband or amplified, with 8 ADC channels or 8 DAC channels (to mention the extreme possibilities). That data is available for each significant printed circuit board (PCB) revision, roughly one month after a new PCB passes through manufacturing. The reports are available to customers through developer.bittware.com.

Chassis Options

BittWare offers a WaveBox Sigma chassis that holds up to two RFX 770 cards in 1U. There is an x86 dual CPU motherboard inside with a dedicated PCIe slot for each CPU. The WaveBox mezzanine is optional—most customers will not need one. If your application needs a mezzanine, the RFX 770 becomes a two slot card.



RFX 770

PCle RFSoC Card

Board Specifications

RFSoC	AMD Zynq UltraScale+ RFSoC ZU43DR (G1517package), core speed grade -2 Contact BittWare about ZU47DR RFSoC card configuration	Cooling	Standard: single-width passive heatsink Contact BittWare for other cooling options
		Electrical	On-board power derived from PCIe slot Power dissipation is application dependent Training and application for FOW
Analog	Default build using ZU43DR channel count 4x 5 GSPS 14-bit ADCs Wideband build option provides -1 to -28 dB gain from 50 MHz to 6 GHz with a 6 GHz LPF 1st Nyquist (L-Band) build option provides +22 to -27 dB on all 4 channels, constrained between 500 MHz and 2.5 GHz by filters FL1 and FL2 2nd and 3rd Nyquist filters are also available on amplified channels as a special order 4x 9.7 GSPS 14-bit DACs Range of about +3 to -24 dBm With the amplifier, about +20 to -24 dBm High power end of those ranges is a function of frequency Constrained by a 4.8 GHz LPF Programmable clocks	Environmental	 Typical max power consumption 50W Designed to operate between +5C and +40C chassis air inlet temperature, noncondensing (air temperature inside the chassis between +5C and +60C)
		Quality	Manufactured to IPC-A-610 Class 2 ROHS compliant CE, FCC, UKCA & ICES approvals
		Form factor	 ¾-length, standard-height PCle single-slot card (x16 mechanical); optional mezzanine requires second slot BittWare's WaveBox Sigma chassis was specifically designed to house RFX 770 cards
		Development Tools	
	External reference and triggers Push-on SMPM connectors with optional SMA pigtails (SSMC connectors instead as a special order)	Firmware development Bittware provides interface software support for an example bitstream that fully configures the RFSoC chip using a scripting language running on the RFSoC's ARM. AMD Vivado development tools are fully supported for development of custom designs.	bitstream that fully configures the RFSoC chip using a script-
Host interface	x16 Gen3 or bifurcated dual x8 Gen4 interfaces* direct to PL		
On-board flash	PS connects to a pair of 2Gb QSPI parts configured in "Dual Parallel" mode. The PS boots from the QSPI to configure itself, then pulls the logic bitstream from the QSPI and configures the PL 32GB eMMC for ARM disk	Deliverables	
		 RFX 770 RFSoC Transceiver Data capture and relay example - Full source code 1-year hardware warranty * Dual PCle Gen 4 x8 with restrictions and errata. 	
External memory	Processing system: 16GB, 64-bit DDR4-2400 with ECC Programmable logic: 32GB, 2x banks 64-bit DDR4-2666 with ECC (our example uses it as 36GB no ECC, 72-bit)		
External digital interfaces	Processing system Dual RJ45 Ethernet, one on the optional mezzanine, second inside the chassis Single USB for UART and JTAG, dual connectors. One on the front panel, second inside the chassis.		

Sales Order Numbers

Contact BittWare for sales order numbers. For **initial evaluation**, we urge customers to buy an RFX 770 integrated into a WaveBox Sigma chassis:

- Wideband: order WaveBox-Sigma-Eval-1
- Nyquist 1: order WaveBox-Sigma-Eval-2

Interested in purchasing? We offer direct sales at BittWare.com, or you can check stock with our distributors at BittWare.com/rfx770.

To learn more, visit www.BittWare.com

rP v1 | last revised 2025.03.10

© BittWare 2025

